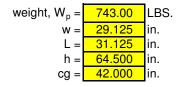
Project: LIVERMORE, CA 94550 page: 1 of 2

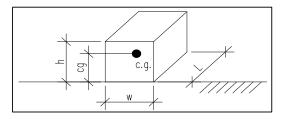
Date: ###### Engineer: XXX

FUTERA III 1750 BOILER SEISMIC ANCHORAGE (ASCE 7-05)

Slab on Grade Applications Only

Equipment Parameters:





Seismic Parameters:



Seismic Design Category = **D**

Seismic Force:

$$\begin{split} F_p &= (0.4^* a_p ^* S_{DS} ^* W_p) / (R_p / I_p) = & \textbf{142.5} \\ \text{Upper Limit: } F_{pMAX} &= 1.6^* S_{DS} ^* I_p ^* W_p = & \textbf{1425.0} \\ \text{Lower Bound: } F_{pMIN} &= 0.3^* S_{DS} ^* I_p ^* W_p = & \textbf{267.2} \\ \end{split} \text{LBS. (ASCE 7-05 Eqn. 13.3-1)} \\ F_{p, \, DESIGN} &= & \textbf{267.2} \\ \end{split} \text{LBS. (ASCE 7-05 Eqn. 13.3-2)} \\ \end{split}$$

Project: LIVERMORE, CA 94550

Date: ####### Engineer: XXX

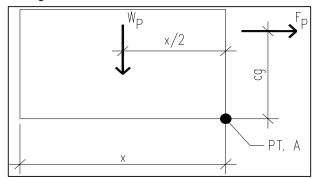
FUTERA III 1750 BOILER SEISMIC ANCHORAGE (ASCE 7-05)

Design Anchorage Force:

Horizontal Shear Force Per Anchor:

$$R_H = F_p/4 =$$
 66.8 LBS.

Overturning Resistance About Point A:



$$x = 29.13$$
 in. $x = lesser of L or W$

2 of 2

page:

$$M_{OT} = F_p^* cg =$$
 935.1 LBS.-FT.

$$M_{RES} = W_p^* x/2 =$$
 901.7 LBS.-FT. **Uplift**

Vertical Acceleration: assume $\rho = 1.0$

$$Ev = \rho^* Fp + 0.2^* S_{DS}^* W =$$
 244.9 LBS. (ASCE Section 13.3.1)

$$R_{VNETUP} = (M_{OT}/(2*x))-(W_p/4)+(Ev/4) =$$
 LBS. No Uplfit

Force Summary Per Corner:

Component Anchorage:

$$R_{HNET} =$$
 66.8 LBS. $R_{VNETUP} =$ **0.0** LBS.

Anchors Embedded in Concrete or CMU:

$$1.3^*R_p^*R_{HNET} =$$
 217.1 LBS.
 $1.3^*R_p^*R_{VNETUP} =$ **0.0** LBS.